

FA2023 Week 06 • 2023-10-05

Reverse Engineering II

Richard, Pete, Henry

Announcements

- DRM circumvention with Ojas this sunday
- No CTF this weekend
- Fall CTF solutions will be released soon™
- Fuzzing team meeting after this at 8PM
 - Weekly time moved to Thursday



ctf.sigpwny.com

10.00

sigpwny{nsa_backdoor?}

WILLAT MAY CODE SUAVS				
				int*
<pre>bat get_biggest_number(float a, float b){ bool is_a_biggest; bool is_b_biggest; if (a > b){ is_a_biggest = true; } else { is_a_biggest = false; } }</pre>				
<pre>} if (b > a){ is_b_biggest = true; }</pre>		int	G	à la
<pre>else { is_b_biggest = false; } if (is_a_biggest == true){ return a;</pre>	int**		2	1 Pering Al
<pre>} if (is_b_biggest == true){ return b; }</pre>		N	3	
WHATCOMPTLERTHINKS:	The state	7		X 112
get_biggest_number(float, float): maxss xmm0, xmm1 ret		<i>,</i>	6	
Z	K. Oran	*		
GCC -03				
"Sometimes my genius is., it's almost frightening"	- AAN			



Table of Contents

- Leaderboard / helper callout
- RE
 - Recap: What is reverse engineering?
 - Recap: Assembly
 - Compilation / Decompilation
 - Static analysis & optimization
- Ghidra
 - Demo
- GDB
 - Demo

If you haven't installed Ghidra yet, start downloading it through the slides here! sigpwny.com/rev_setup23

Top 10 - differences from Week 4 Scoreboard

1	ronanboyarski	+3k points	26410
2	NullPoExc	+3k points	24515
3	caasher	+3k points	17065
4	mgcsstywth	+8k points (up 2 places)	14650
5	CBCicada	+2k points	9320
6	EhWhoAml	+.5k points	8645
7	aaronthewinner	+3k points (up 1 place)	7205
8	ilegosmaster	+4k points (NEW!)	6660
9	drizzle	+1.5k points	6175

10 SHAD0WV1RUS

5970



Want to be a helper?

Congratulate yourself - you made it to week 6 of meetings 😎 😎 😎

SIGPwny has a flipped leadership model - you get *invited* to become a helper

Some things we look for

- You frequently attend meetings and are actively engaged with the meeting content
- You interact with other club members
- You have a learning/teaching-focused mindset

You demonstrate an interest in improving the club. This can be shown in various ways, such as contributing to ongoing projects, sharing your cybersecurity knowledge by running a meeting / creating challenges / participating in CTFs, or expressing interest in {design, branding, outreach, or marketing}

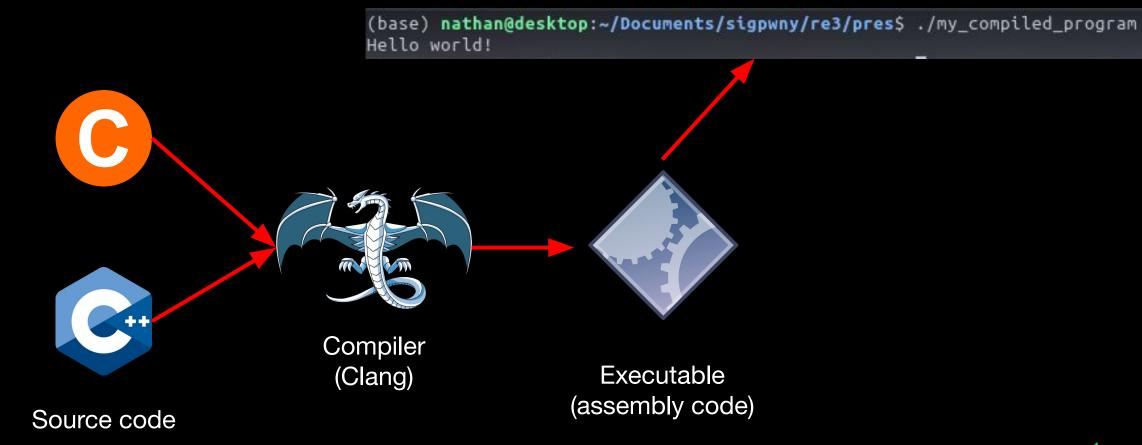
- talk to an admin / send a message on discord to let us know you want to help!
- See <u>sigpwny.com/faq</u> for more details

Recap: Reverse Engineering

- Reverse Engineering: Figure out how a program works
- Two major (non-exclusive) techniques
 - Static analysis (today: Ghidra)
 - Dynamic analysis (today: GDB)
- Different strategies for RE
 - Today: C / C++ on Linux ("ELF binaries")
 - Later: Java Rev, Rev III (Side channels, VMs, Symbolic execution)



Compilation



No.

Recap: Assembly

Sam's slides from Sunday



What is Assembly?

- A human-readable abstraction over CPU machine codes

0100100000001011101110110000000011011100010011

48 05 DE CO 37 13

add rax, 0x1337c0de



What is Assembly?

int method(int a){ method: int b = 6;char c = 'c'; return a+b;

push	rbp
mov	rbp, rsp
mov	DWORD PTR [rbp-20], edi
mov	DWORD PTR [rbp-4], 6
mov	BYTE PTR [rbp-5], 99
mov	edx, DWORD PTR [rbp-20]
mov	eax, DWORD PTR [rbp-4]
add	eax, edx
рор	rbp
ret	

Basic CPU Structures

Instruction Memory

```
[0x00401000]
  ;-- section..text:
  ;-- segment.LOAD1:
  entry0 ();
  push rsp
  pop rsi
  xor dl, 0x60
  syscall
  ret
```

Registers

*RAX	0x3e8
*RBX	0x401300 (libc_csu_init) -
*RCX	0x7ffff7ea311b (getegid+11)
RDX	0x0
*RDI	0x7ffff7fad7e0 (_IO_stdfile_1
RSI	0x0
R8	0x0
*R9	0x7ffff7fe0d60 (_dl_fini) ←
*R10	0x400502 - 0x64696765746567
*R11	0x202
*R12	0x401110 (_start) - endbr64
*R13	0x7ffffffddc0 ← 0x1
R14	0x0
R15	0x0
*RBP	0x7 ffffffd cd0 ← 0x0
*RSP	0x7 fffffffdcb0 ← 0x0
*RIP	0x401220 (main+42) - mov

Stack

0x7ffffffdcb0	-	0x0
0x7ffffffdcb8		0x401110 (_star
0x7ffffffdcc0	-•	0x7ffffffddc0
0x7ffffffdcc8		0x0
0x7ffffffdcd0	<	0x0
0x7ffffffdcd8		0x7ffff7de3083



Compilation / Decompilation



We can go from C code to assembly...

1	<pre>int some_mathz() {</pre>
2	<pre>int res = 0;</pre>
3	<pre>for (int i = 9; i > 1; i++) {</pre>
4	res -= i;
5	}
6	}

https://godbolt.org/

<pre>some_mathz():</pre>	
push	rbp
mov	rbp, rsp
mov	DWORD PTR [rbp-4], 0
mov	DWORD PTR [rbp-8], 9
jmp	<u>.L2</u>
.L3:	
mov	eax, DWORD PTR [rbp-8]
sub	DWORD PTR [rbp-4], eax
add	DWORD PTR [rbp-8], 1
.L2:	
cmp	DWORD PTR [rbp-8], 1
jg	<u>.L3</u>
ud2	

Now go from assembly to C code

1	add(unsign	ed int	:):	1 atom
2	te	st	edi,	edi
3	je		.L4	
4	mo	v	eax,	1
5	mo	v	edx,	Θ
6	.L3:			
7	ad	d	edx,	eax
8	ad	d	eax,	1
9	cm	р	edi,	eax
0	jn	b	.L3	
1	.L2:			
2	mo	V	eax,	edx
.3	re	t		
.4	.L4:			
5	mo	V	edx,	edi
.6	jm	p	.L2	

Challenge: What does this do?

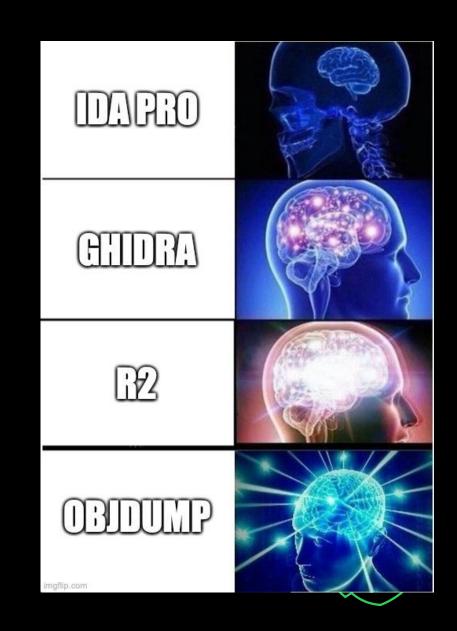
```
unsigned add(unsigned n) {
   // Compute 1 + 2 + ... + n
   unsigned result = 0;
   for (unsigned i = 1; i <= n; i++) {
      result += i;
   }
   return result;
}</pre>
```

Not perfect!



Ghidra to the rescue!

- Open source disassembler/decompiler
 - **Disassembler**: binary machine code to assembly
 - **Decompiler**: assembly to pseudo-C
- Written by the NSA 😳



Ghidra to the rescue!

```
unsigned add(unsigned n) {
   // Compute 1 + 2 + ... + n
   unsigned result = 0;
   for (unsigned i = 1; i <= n; i++) {
      result += i;
   }
   return result;
}</pre>
```

Decompilation not always the same! Many ways to write equivalent code

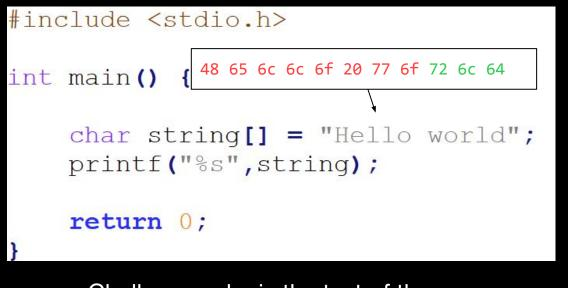
```
uint add(uint n)
  uint i;
  uint result;
  result = n;
  if (n != 0) {
    i = 1;
    result = 0;
    do {
      result = result + i;
      i = i + 1;
    } while (i <= n);</pre>
  return result;
```



Common Optimizations

Loading an array with bytes

- Loading first 8 bytes simultaneously into stack (in one instruction)



Challenge: why is the text of the decoded number backwards?



Common Optimizations (Cont.)

Modulo replaced with mask

- % 4 replaced with & 0b11 (Taking the last two bits of unsigned int)

```
#include <stdio.h>
                              int cdecl main(int Argc, char ** Argv, char ** Env)
int main() {
                               uint A;
                               uint B;
     unsigned int A,B;
     scanf ("%u", &A);
                                 main();
     B = A \% 4;
                                scanf("%u",&A);
     printf("%u",B);
                               B = A \& 0b0000011;
                               printf("%u", (ulonglong)B);
     return 0;
                               return 0;
```

Ghidra Follow Along

Open Ghidra!

sigpwny.com/rev setup23

Download "debugger" from https://ctf.sigpwny.com/challenges



Ghidra Cheat Sheet

- Get started:
 - View all functions in list on left side of screen inside "Symbol Tree". Double click **main** to decompile main
- Decompiler:
 - Middle click a variable to highlight all instances in decompilation
 - Type "L" to rename variable (after clicking on it)
 - "Ctrl+L" to retype a variable (type your type in the box)
 - Type ";" to add an inline comment on the decompilation and assembly
 - Alt+Left Arrow to navigate back to previous function
- General:
 - Double click an XREF to navigate there
 - Search -> For Strings -> Search to find all strings (and XREFs)
 - Choose Window -> Function Graph for a graph view of disassembly



GDB (Dynamic Analysis)

- Able to inspect a program's variables & state as it runs
- Set breakpoints, step through, try various inputs
- Debugging analogy: print statements after running



Dynamic Analysis with GDB

- Run program, with the ability to pause and resume execution
- View registers, stack, heap
- Steep learning curve
- chmod +x ./chal to make executable

B+ 0	x555555555129	<add></add>		endbr64	4
0	x55555555512d	<add+4></add+4>		test	%edi,%edi
0	x55555555512f	<add+6></add+6>		je	0x555555555147 <add+30></add+30>
0	x555555555131	<add+8></add+8>		mov	\$0x1,%eax
0	x555555555136	<add+13></add+13>		mov	\$0x0,%edx
0	x55555555513b	<add+18></add+18>		add	%eax,%edx
0	x55555555513d	<add+20></add+20>		add	\$0x1,%eax
>0		<		стр	%eax,%edi
0	x555555555142	<add+25></add+25>		jae	0x555555555513b <add+18></add+18>
0	x555555555144	<add+27></add+27>		mov	%edx,%eax
0	x555555555146	<add+29></add+29>		retq	
O	x555555555147	<add+30></add+30>		mov	%edi,%edx
1000	x555555555149				0x555555555144 <add+27></add+27>
	x55555555514b			endbr64	
1000	x55555555514f			callq	0x555555555129 <add></add>
0	x555555555154	<main+9></main+9>		retq	
0.000	x5555555555155			nop	pw %cs:0x0(%rax,%rax,1)
	x55555555515f			nop	
Contract of the local division of the local		<libc_csu_ini< th=""><th></th><th>endbr64</th><th></th></libc_csu_ini<>		endbr64	
0	x555555555164	<libc_csu_ini< th=""><th>t+4></th><th>push</th><th>%г15</th></libc_csu_ini<>	t+4>	push	%г15
	242				
Contractor of the local division of the	e process 2194	424 In: add		_	
rax	0x4		4		
rbx		55555555160	938249922		
rcx rdx		55555555160	938249922 6	235872	
	0x6	Ffffffdd58		DALATE	
rsi			140737488		
I y p	De <rei> TOP MO</rei>	ore, q to quit,	c to conti	inue wit	chout paging

pwndbg

git clone
https://github.com
/pwndbg/pwndbg

cd pwndbg

./setup.sh

Breakpoint 1, 0x0000000000401150 in main () LEGEND: STACK | HEAP | CODE | DATA | RWX | RODATA -[REGISTERS]-RAX 0x401150 (main) → push rbp RBX 0x0 RCX 0x401290 (__libc_csu_init) ← endbr64 0x7fffffffe1a8 → 0x7fffffffe49a → 'DBUS_SESSION_BUS_ADDRESS=unix:path=/run/user/1000/bus' RDI 0x1 RSI 0x7ffffffe198 -▶ 0x7ffffffe47d -- '/home/richyliu/temp/debugger' 0x7ffff7f90f10 (initial+16) <- 0x4 R8 0x7ffff7fc9040 (_dl_fini) → endbr64 **R9 R10** 0x7ffff7fc3908 - 0xd00120000000e R11 0x7ffff7fde680 (_dl_audit_preinit) - endbr64 R12 Øx7ffffffe198 → Øx7ffffffe47d → '/home/richyliu/temp/debugger' **R13** 0x401150 (main) **-** push rbp R14 0x0 R15 0x7ffff7ffd040 (_rtld_global) → 0x7ffff7ffe2e0 → 0x0 RBP 0x1 RSP 0x7ffffffe088 → 0x7ffff7d9fd90 (__libc_start_call_main+128) → mov edi, eax RIP 0x401150 (main) - push rbp ———Γ DISASM J—— ▶ 0x401150 <main> push rbp 0x401151 <main+1> mov rbp, rsp rsp, 0x40 0x401154 <main+4> sub dword ptr [rbp - 4], 00x401158 <main+8> mov 0x40115f <main+15> dword ptr [rbp - 8], edi mov 0x401162 <main+18> qword ptr [rbp - 0x10], rsi mov dword ptr [rbp - 8], 20x401166 <main+22> cmp 0x40116a <main+26> main+59 <main+59> jge 0x401170 <main+32> movabs rdi, 0x402004 0x40117a <main+42> call puts@plt <puts@plt> dword ptr [rbp - 4], 1 0x40117f <main+47> mov 00:0000 rsp 0x7ffffffe088 → 0x7ffff7d9fd90 (__libc_start_call_main+128) - mov edi, eax 01:0008 0x7ffffffe090 →- 0x0 0x7ffffffe098 → 0x401150 (main) → push rbp 02:0010 03:0018 0x7ffffffe0a0 <- 0x100000000 04:0020 0x7fffffffe0a8 --> 0x7fffffffe198 -> 0x7fffffffe47d -- '/home/richyliu/temp/debugger' 05:0028 0x7ffffffe0b0 →- 0x0 06:0030 07:0038 0x7fffffffe0c0 --> 0x7fffffffe198 -> 0x7fffffffe47d -- '/home/richyliu/temp/debugger'

pwndbg>

Windows users - WSL Intel mac users - <u>pwn-docker</u> M1/2 mac users - <u>still broken</u>

GDB Follow Along

Same file as Ghidra follow along (debugger)



GDB Cheat Sheet



pwndbg

- b main Set a breakpoint on the main function
 - b *main+10 Set a breakpoint a couple instructions into main
- <u>r</u> run
 - r arg1 arg2 Run program with arg1 and arg2 as command line arguments. Same as
 - ./prog arg1 arg2
 - r < myfile Run program and supply contents of myfile.txt to stdin
- c continue
- si step instruction (steps into function calls)
- ni next instruction (steps over function calls) (finish to return to caller function)
- x/32xb 0x5555555555551b8 Display 32 hex bytes at address 0x55555555551b8
 - x/4xg addr Display 4 hex "giants" (8 byte numbers) at addr
 - x/16i \$pc Display next 16 instructions at \$rip
 - x/s addr Display a string at address
 - x/4gx {void*}\$rcx Dereference pointer at \$rcx, display 4 QWORDs
 - p/d {int*}{int*}\$rcx Dereference pointer to pointer at \$rcx as decimal
- info registers Display registers (shorthand: i r)
- <u>x86 Linux calling convention</u>* ("System V ABI"): RDI, RDX, RDX, RCX, R8, R9

*syscall calling convention is RDI, RSI, RDX, *R10*, R8, R9



Pwndbg cheat sheet

- emulate # Emulate the next # instructions
- stack # Print # values on the stack
- vmmap Print memory segments (use -x flag to show only executable segments)
- nearpc Disassemble near the PC
- tel <ptr> Tel <ptr> Recursively dereferences <ptr> Tel <ptr> Tel <ptr> Recursively dereferences <ptr> Tel <ptr>
- regs Use instead of info reg (gdb's register viewing)



Go try for yourself!

- https://ctf.sigpwny.com
- Start with Crackme 0
- Practice practice practice! Ask for help!



Next Meetings

2023-10-08 - This Sunday

- DRM circumvention with Ojas this sunday

2023-10-12 - Next Thursday

- Crypto I
- Learn the fundamentals of cryptography and encryption!



ctf.sigpwny.com sigpwny{nsa_backdoor?}

Thanks for listening!

