### **Intro Forensics**

Presented by Pranav, challenges & slides borrowed from friends @ UW (Batman's Kitchen)

sigpwny{next\_time\_i\_wont\_forget\_the\_flags}

**DOWNLOAD THESE FILES** 



## Things we'll cover

#### concepts:

- file formats
- network protocols
- steganography

#### tools:

- foremost
- wireshark
- stegsolve



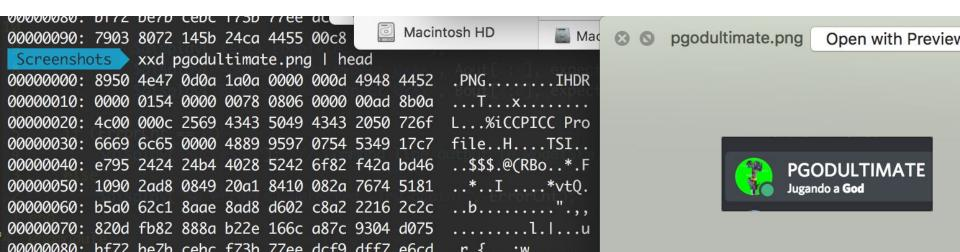
### Jobs in this field that use forensics skills

- Incident Response looking at things post-hack
- Malware Analysis obfuscated exfiltration methods
- These skills are general and make you better at using a computer (but that's true about pretty much anything you learn so...)
- I don't really know! Feel free to DM me / throw out suggestions



## Magic Number

- File formats usually start with a sequence of bytes
- how does the **file** utility work? usu. by checking magic #s
- you can check with: xxd filename | head
- This is useful for identifying files!



## Foremost quick usage:

- It is a "file carver" used for recovering files from disk images
- looks for headers (magic numbers, footers, data structures)
- apt-get install foremost or pip install foremost
- foremost -i input\_file # will create output/ with results, if any

Try: animals.dd challenge







File Analyse

Red plane 0

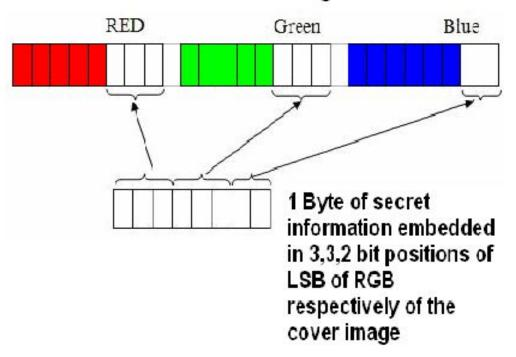
- RGB: LSB of an image
- sometimes you have to hunt for the right tool, sometimes you have to write your own

< stegsolve



# Steganography: hiding things in files

#### **RGB Pixel of Cover Image**





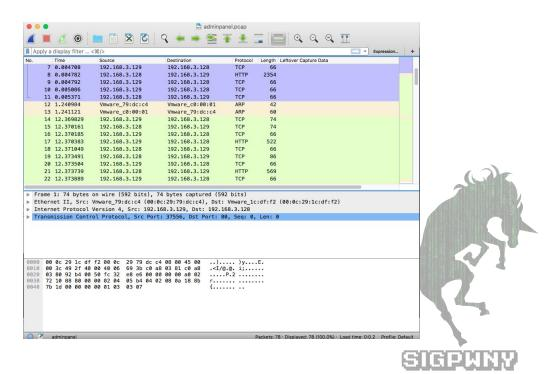
### Wireshark

- tool for analyzing network protocols
- very useful for day-to-day
- fun with wireshark: finding Odays @ DEF CON CTF



## Adminpanel.pcap challenge!

Step 1: open wireshark with data



# Adminpanel.pcap challenge!

Step 2: Filter relevant data

htt	X	Expression.							
No.		Time	Source	Destination	Protocol	Length	Leftover Capture Data		
	7	0.004708	192.168.3.129	192.168.3.128	TCP	66			
	8	0.004782	192.168.3.128	192.168.3.129	HTTP	2354			



Sign in		
https://courses	engr.illing	ois.edu
Username		
Password		

Step 3: Look at useful info and read!

Info

GET / HTTP/1.1

HTTP/1.0 200 OK (text)

POST /login HTTP/1.1

HTTP/1.0 302 FOUND (GET /admin HTTP/1.1

HTTP/1.0 200 OK (text)

GET /logout HTTP/1.1

HTTP/1.0 302 FOUND (GET / HTTP/1.1

HTTP/1.0 200 OK (text)

POST /login HTTP/1.1

HTTP/1.0 200 OK (text)

0170	0a	43	6f	6e	74	65	6e	74	2d	54	79	70	65	3a	20	61
0180	70	70	6c	69	63	61	74	69	6f	6e	2f	78	2d	77	77	77
0190	2d	66	6f	72	6d	2d	75	72	6c	65	6e	63	6f	64	65	64
01a0	0d	0a	43	6f	6e	74	65	6e	74	2d	4c	65	6e	67	74	68
01b0	3a	20	35	33	0d	0a	43	6f	6e	6e	65	63	74	69	6f	6e
01c0	3a	20	6b	65	65	70	2d	61	6c	69	76	65	0d	0a	55	70
01d0	67	72	61	64	65	2d	49	6e	73	65	63	75	72	65	2d	52
01e0	65	71	75	65	73	74	73	3a	20	31	0d	0a	0d	0a	75	73
01f0	65	72	3d	61	64	6d	69	6e	26	70	61	73	73	77	6f	72
0200	64	3d	70	69	63	6f	43	54	46	7b	6e	30	74	73	33	63
0210	75	72	33	5f	31	33	35	39	37	62	34	33	7d			

.Content -Type: a
pplicati on/x-www
-form-ur lencoded
..Conten t-Length
: 53..Co nnection
: keep-a live..Up
grade-In secure-R
equests: 1...us
er=admin &passwor
d=picoCT F{n0ts3c
ur3\_1359 7b43}





### ext-super-magic.img

- ext2 is a filesystem
- it has "superblocks" that contain metadata about files
- Something has happened to one of the superblock fields!
- could it be.... the magic number?????
- more info: this GNU spec or this page from OSdev wiki
- you can mount filesystems using the mount command



### **Get started!**

#### **DOWNLOAD THESE FILES**

Flags are up on sigpwny.com

