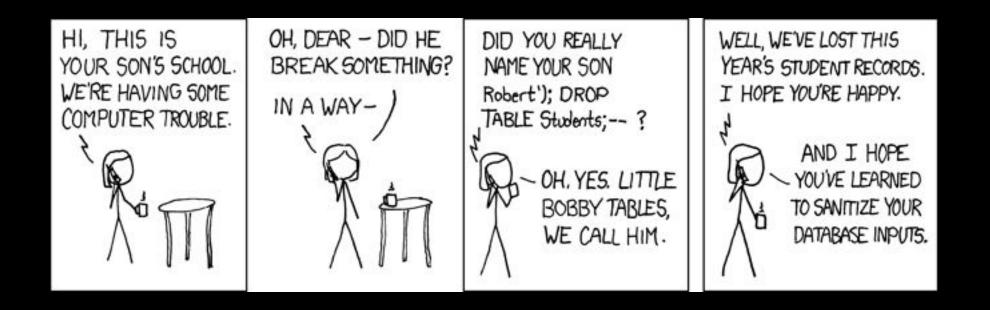


FA2023 Week 03 • 2023-09-14 Web Hacking II

Pete and Minh

Special Guest

ctf.sigpwny.com sigpwny{mr.tables}





Overview for Today

SQL Injection (SQLi)

- SQL Overview
- Injection
- Example

Cross-site scripting (XSS)

- JavaScript recap
- Injection
- Example



Pwny CTF Update

Thank you everyone for working hard on Pwny CTF!

Place	User	Score
1	ronanboyarski	17585
2	NullPoExc	14645
3	caasher	8310
4	CBCicada	7110
5	SHAD0WV1RUS	5970
6	EhWhoAmI	5080
7	mgcsstywth	3725
8	InvisibleHood	3000
9	aaronthewinner	2880
10	ape_pack	2785



SQL Injection

Malicious user input that changes a SQL statement



SQL Overview - SELECT

- "Structured Query Language"
- SQL queries are run on a SQL database
- SELECT is used to retrieve things from the database
 - Example: search for customers information based on criteria

stomers					
customer_id	first_name	last_name	age	country	
1	John	Doe	31	USA	
2	Robert	Luna	22	USA	
3	David	Robinson	22	UK	
4	John	Reinhardt	25	UK	
5	Betty	Doe	28	UAE	





SQL Overview - INSERT

- INSERT adds a new row to the table

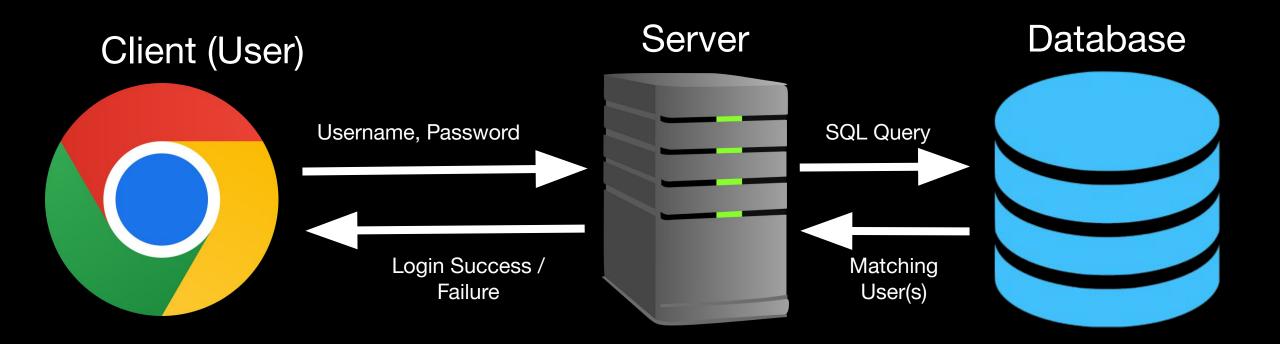
- Example: Create a new user account

INSERT INTO Users VALUES ('dev', 'password');

ers	
username	password
pita	bread
username	hunter1
admin	sup3rSecr3tP4ssw0rd

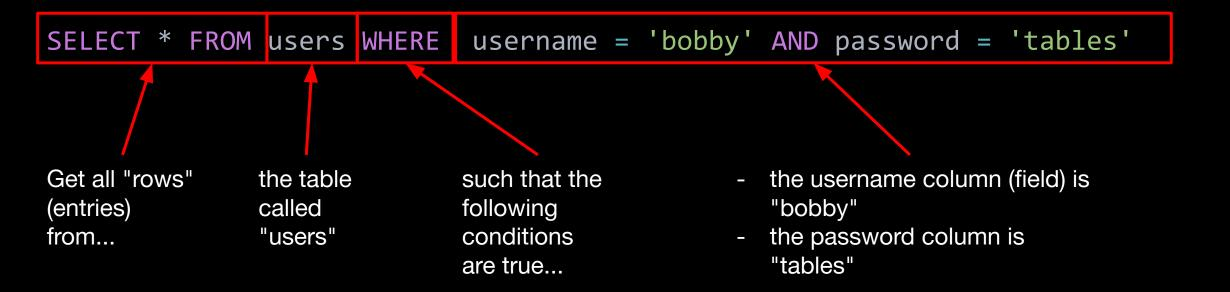
password
bread
hunterl
sup3rSecr3tP4ssw0rd
password

Website Login Flow





User Login Query





Server Code

```
@app.route('/query', methods=['POST'])
def login():
    username = request.form['username'] # bobby
    password = request.form['password'] # tables
    query = f"SELECT * FROM users WHERE username = '{username}' AND password = '{password}'"
    # SELECT * FROM users WHERE username = 'bobby' AND password = 'tables'
    matches = db.run query(query)
    if len(matches) == 0:
        return "No user found"
    # [{'username': 'bobby', 'password': 'tables' }]
    first_match = matches[0]
    return f"Welcome, {first_match['username']}" # Welcome, bobby
```

Hard question: can you spot the issue?

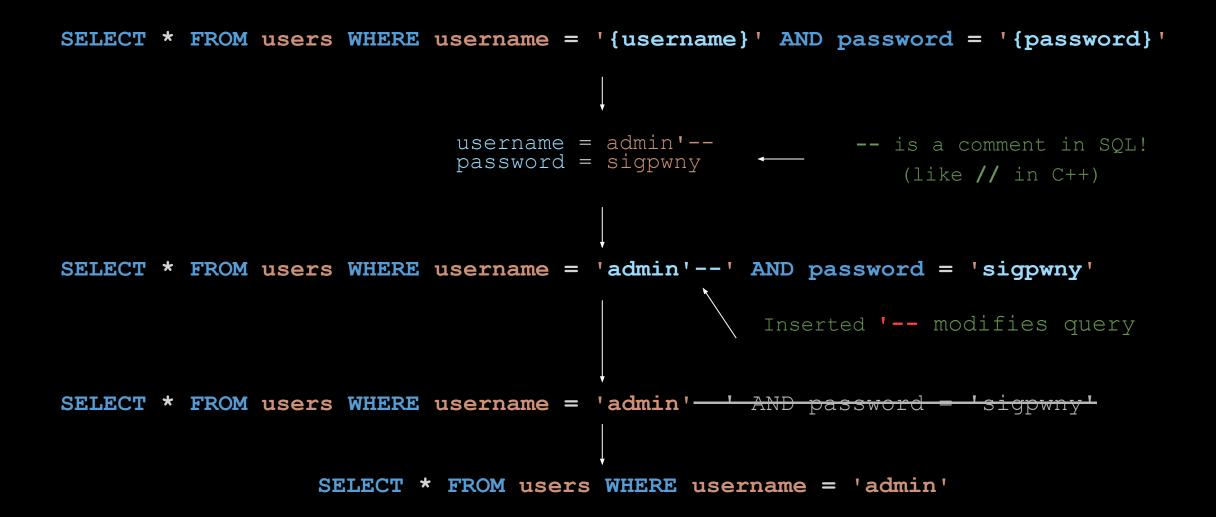


Server Code

```
@app.route('/query', methods=['POST'])
                                                              It puts our username input
                                                              directly into the query!
def login():
    username = request.form['username'] # bobby
    password = request.form['password'] # tables
    query = f"SELECT * FROM users WHERE username = '{username}' AND password = '{password}'"
    # SELECT * FROM users WHERE username = 'bobby' AND password = 'tables'
    matches = db.run_query(query)
    if len(matches) == 0:
        return "No user found"
    # [{'username': 'bobby', 'password': 'tables' }]
    first_match = matches[0]
    return f"Welcome, {first_match['username']}" # Welcome, bobby
```

What can we set **username** and/or **password** to so that it changes the SQL query?





This SQL expression will always log us in as the user with username "admin" without needing the password!



SQL Injection Techniques

- Basic
 - Login as other users by changing clause
 - SQL 1 challenge (bonus: Word Counter 1 & 2)
- Union
 - Exfiltrate additional data from SQL database (users, passwords, other tables, etc)
 - SQL 2 challenge (bonus: Course Explorer, Bobby Tables)
- Blind
 - Result of SQL query not passed back to client
 - Make query take longer, measure time for page to load
 - Leaks information e.g. is the first character 'A'?



How do websites protect themselves?

- Websites (should) **NEVER** build SQL Queries directly
- SQL query interpolation Special characters in untrusted input automatically escaped

db.execute("INSERT INTO users VALUES (%s, %s)", ('robert', 'chair'))

Any characters like ', --, ; will be escaped



SQLi Resources

<u>sqlmap</u>

- Automated SQL Injections

<u>portswigger</u>

 Guides & practice for SQL Injections

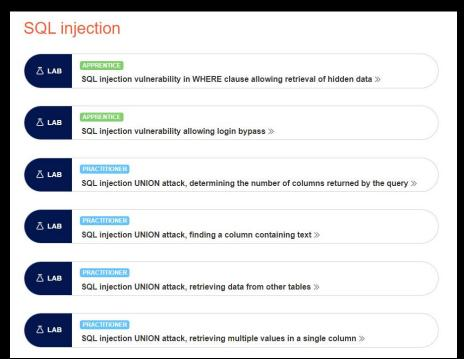
\$ python sqlmap.py -u "http://debiandev/sqlmap/mysql/get_int.php?id=1" --batch



[!] legal disclaimer: Usage of sqlmap for attacking targets without prior mutual consent i s illegal. It is the end user's responsibility to obey all applicable local, state and fed eral laws. Developers assume no liability and are not responsible for any misuse or damage caused by this program

[*] starting @ 10:44:53 /2019-04-30/

- [10:44:54] [INFO] testing connection to the target URL [10:44:54] [INFO] heuristics detected web page charset 'ascii' [10:44:54] [INFO] checking if the target is protected by some kind of WAF/IPS
- [10:44:54] [INFO] testing if the target URL content is stable
- [10:44:55] [INFO] target URL content is stable
- [10:44:55] [INFO] testing if GET parameter 'id' is dynamic
- [10:44:55] [INFO] GET parameter 'id' appears to be dynamic
- [10:44:55] [INFO] heuristic (basic) test shows that GET parameter 'id' might be injectable (possible DBMS: 'MySQL')





Even More SQLi Resources

PayloadsAllTheThings

- Cheat sheet of common SQL injection queries

HackTricks.xyz

 A guided cheat sheet of common SQL injection queries



Cross-Site Scripting (XSS)

Maliciously embedding JavaScript on sites that other users execute!

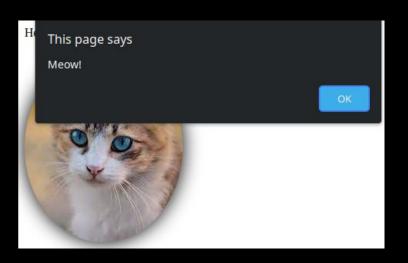


JavaScript Recap

- Programming language that adds interactivity to websites
- Runs in **browser** (client side!
- Can store state in the browser, like cookies to log in again <script>

```
document.getElementById("cat").onclick = () => alert("Meow!");
```

</script>





JavaScript Scope

- Same-Origin Policy
- JavaScript can only read stored info from the same domain
- If this wasn't the case, then any website could read your cookies for other websites!
 - Imagine if visiting attacker.com would allow the website owner to access your illinois.edu or google.com cookies

- Attacker Solution: Get arbitrary JavaScript to be stored on the target website so the user executes it (via XSS)!



Simple View Message App

Server Code (app.js)

```
app.get('/view', function(req, res) {
    let message = req.query.message || "";
    res.render('view', {message: message});
});
```

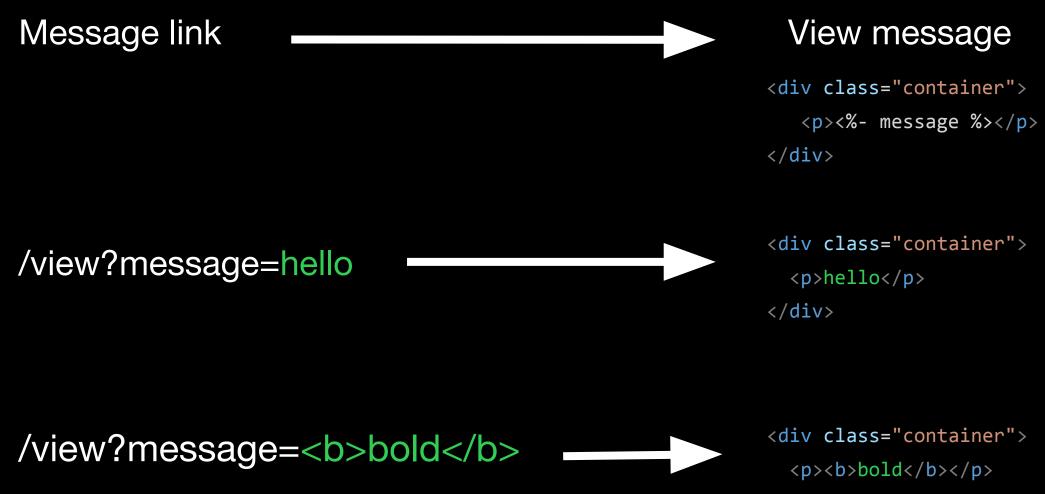
- Allows users to share notes
- "Check out my note! http://example.com/view?message=hello"

Rendering Code (view.ejs)

```
<body>
<div class="container">
<%- message %>
</div>
</body
```

User's message placed directly in HTML





</div>

/view?message=<script>alert("Hello!")</script>

Message is actually JavaScript code!

<body>

<div class="container">

<script>alert("Hello!")</script>

</div>

</body

xss.chal.sigpwny.com says

Hello!

ОК



XSS Techniques

- <script>alert(1)</script>
- <img src='https://github.com/favicon.ico'
 onload=alert(1) />
 - Also: <img src=x onerror=...</pre>
- SVG XSS!
- HackTricks.xyz
 - Extremely detailed list of XSS attack types



XSS Post-Exploitation

Once you get XSS, you can run any JavaScript you want on a visitor's browser!

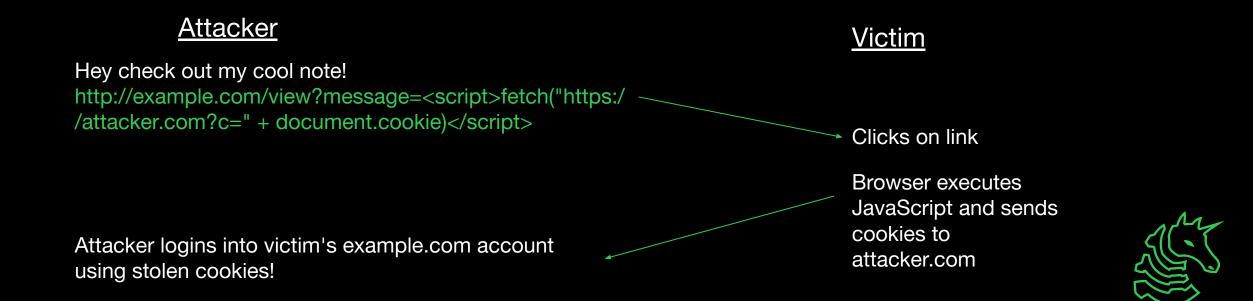
- Steal cookies
- Monitor keystrokes
- Read page contents
- Do actions as the user

An attacker can exfiltrate information by having JavaScript code send data to their own server.



Why is XSS valuable to attackers?

- Imagine if Google Docs had an XSS vulnerability
 - Everyone who views a maliciously crafted Google Doc could have their Google login cookies stolen!



Go try for yourself!

https://ctf.sigpwny.com

- 2 SQLi Challenges
 - 4 bonus challenges this year 🤩
- 3 XSS Challenges





Next Meetings

2023-09-17 • This Sunday

- Reverse Engineering Setup
- Set up your computer for reverse engineering!

2023-09-21 • Next Thursday

 Reverse Engineering I Interpreted code reverse engineering

2023-09-23 • Next Saturday

- Fall CTF 2023

 First 350 registered people to show up (sigpwny.com/register23) get an electronic badge! Also, free shirt + pizza!



ctf.sigpwny.com sigpwny{mr.tables}

Meeting content can be found at sigpwny.com/meetings.

