Week 14 Mobile Application Hacking

Pete



Announcements

- Last meeting!
- Due to MetaCTF, no challenges



sigpwny{not_so_free_gems}

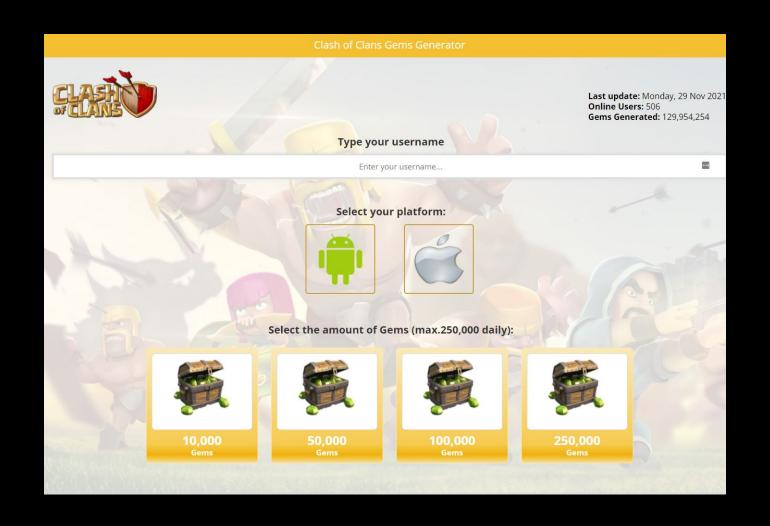




Table of Contents

- What is mobile app hacking?
- Mobile app tooling
- Why Android Reversing?
- Facets of Android Reversing
 - Unpacking & Repacking Applications
 - User Data Modifications
 - API Sniffing / Certificate Pinning
- Challenge Walkthrough



What is mobile app hacking?

- Given a compiled application, perform some modification in order to gain information
 - User personal information
 - Modify high-scores / in-app currency
 - Expose internal APIs
 - Circumvent security checks (i.e. PINs / license key checks)
- Apps are turned from source code (Objective-C or swift on iOS / Java or Kotlin on android) into app files
 - frameworks like flutter and react native are slightly different... (more on this later)
 - essentially a zip file
 - iOS .ipa
 - android .apk (literally a zip file)







Mobile app tooling



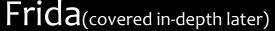


IDA / Ghidra

Static analysis of program flow







- Closest thing to a debugger Hook into running app and modify it (like CheatEngine) Objection Builds on top of frida MobSF Builds on top of frida



Android Static Analysis

- jadx / dex2jar
 - apk to'.java decompilation / resources
- apktool
 - apk to .smali / resources & repacking

Compiled Java Analysis

- Bytecode Viewer
 - .class -> .java decompilation using multiple different tools
- JD-GUI







Why Start with Android Reversing?

- 1. Improved Tooling
 - a. Better tooling makes it much easier to reverse
 - b. apk -> java source code helps immensely
- 2. Better resources
 - a. A lot more information is available online
- 3. Application reuse
 - a. Most apps are released on both iOS and Android
 - b. Similar code base = only have to reverse Android



Android Static Reversing Difficulty Scale

Program was written in Java or Kotlin

• Use JADX or (APKTool+java decompiler) to recover original .java files, analyze

Program was written in React Native

Use APKTool to dump files, locate /assets/index.android.bundle (the bundled JS file)

Program was written with Native Libs

- Use APKTool to dump files
- Use JADX to figure out what native libraries were loaded (System.loadLibrary or System.Load)
- Use Ghidra to analyze native libraries

Program was written in Unity

 Use APKTool to dump files, locate compiled unity game (libil2cpp.so), decompile into DLLs with II2CppDumper, analyze in dnSpy or Ghidra

Program was written with Flutter

- Cry because flutter is executed with the Dart VM, making it very hard to analyze (see the RE chall hell for why VMs are hard)
- Tools such as <u>Doldrums</u>, <u>reFlutter</u>, and <u>darter</u> can identify function signatures in libapp.so

User Data Modifications

Hacking crossy road!

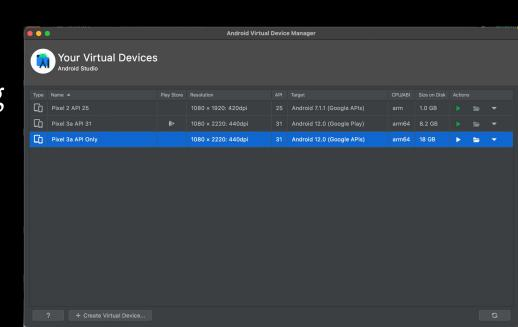


Setup

- Install Android Studio, make a AVD (Android Virtual Device) without the play store
 - Google doesn't allow you to root an emulator w/ play store

ADB - Android Debug Bridge

- Allows us to have full control of the emulator
- Download the Crossy Road APK
- Sideload the Crossy Road APK onto emulator
- Play the game to ensure everything is working



Analysis

Objective: Change High Score

Since Crossy Road works offline, we know game data is stored on-device

```
[(base) & ~/repos/crossy_road/ adb root
adbd is already running as root
[(base) & ~/repos/crossy_road/ adb shell
[emulator64_arm64:/ # cd /data/data/com.yodo1.crossyroad/
[emulator64_arm64:/data/data/com.yodo1.crossyroad # ls
app_SafeDK_INTERSTITIAL app_data app_textures app_webview cache code_cache databases files no_backup oat shared_prefs
[(base) & ~/repos/crossy_road/ adb pull /data/data/com.yodo1.crossyroad .
//data/data/com.yodo1.crossyroad/: 161 files pulled, 0 skipped. 26.3 MB/s (7153536 bytes in 0.259s)
[(base) & ~/repos/crossy_road/ cd com.yodo1.crossyroad
[(base) & ~/repos/crossy_road/com.yodo1.crossyroad/
[(base) & ~/repos
```

Locate file in /data/data/*.crossyroad containing score, and download



Execution

```
com.yodo1.crossyroad.v2.playerprefs.xml x

com.yodo1.crossyroad.v2.playerprefs.xml

com.yodo1.crossyroad.v2.player
```



Result





Frida Demo

FAIDA



Setup

Decompile APK to java using JADX, get frida running

```
MainActivity.java
public void onCreate(Bundle bundle) {
    super.onCreate(bundle);
    setContentView((int) R.layout.activity_main);
    String property = System.getProperty("user.home");
    String str = System.getenv("USER");
    if (property == null || property.isEmpty() | !property.equals("Russia"))
        a("Integrity Error", "This app can only run on Russian devices.");
    } else {
        a.a(this);
        startActivity(new Intent(this, LoginActivity.class));
```



Frida

main.py

```
import frida
device = frida.get_usb_device()
pid = device.spawn(["com.demo.demoapp"])
session = device.attach(pid)
script = session.create_script(open("hook.js").read())
script.load()
device.resume(pid)

# Prevent the script from terminating
input()
```

hook.js

```
console.log("My first frida script!");
```



Circumventing Check

```
Java.perform(function() {
    // Retrieve the class with Java.use
    const System = Java.use("java.lang.System");
    // Select the correct overload of getProperty
    const propertyMethod = System.getProperty.overload('java.lang.String');
    // Modify the implementation
    propertyMethod.implementation = function (prop) {
       // Log the event
        console.log("getProperty('" + prop.toString() + "') called" );
        // Log the original value
        const ret = propertyMethod.call(this, prop);
        console.log("Value is: '" + ret + "'");
        // Change the return value
        return "Russia";
 });
```



Summary

Frida is like tampermonkey for iOS and android apps

- can "hook" functions, and
 - read values
 - modify outputs
 - change function / class implementation



APIs & Certificate Pinning



API Sniffing

- Many apps will use proprietary/unofficial APIs for their apps
- We can make a Man-In-The-Middle attack to figure out what endpoints they use
- Personal Recommendations:
 - mitmproxy linux
 - Charles \$2.99 on iOS (works on device, can export logs)
 - Burp Suite



Personal Example

```
#!/usr/bin/env python3

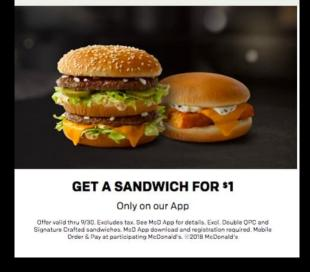
client = Client("API_KEY")
    client.sign_in("USERNAME","PASSWORD")
    stores = client.find_stores(*client.lookup_zip())
    menu = client.menu(stores[0])
    items = client.order_picker(menu)
    cards = client.cards()
    client.order(cards[0], items)
    total = client.get_price(items)
    confirm = input("Pay {} and complete transaction? [y/N] > ".format(total))
    if confirm == "y":
        order_number = client.pickup()
        print("Order #{}".format(order_number))
```

- McDonald's near my HS home didn't allow you to mobile order with McDonalds app until you arrive at location
- Sniff API Calls using Charles
 - Reverse-Engineer their ordering protocol, create python wrapper
- Create script to create account, order from home, and use \$1 big

mac promotion every day for ~2 weeks

- For some reason, they updated the API...
- How do apps protect against this?







Certificate Pinning

Nowadays, most apps pin their TLS Certificates

- Server sends over certificate
- Logic inside app verifies if certificate is valid
- If not valid, connection terminated!
 - Try using Netflix, TikTok, or Snapchat using a VPN! It may not work....





Cracking Certificate Pinning

The In-App check can be

Frida!!!

Frida is a tool to trace, inspect inputs/outputs, and modify functions while an app is running

Modifying function returns is extremely powerful

We can make the certificate check always return true!

"It's <u>Greasemonkey</u> for native apps, or, put in more technical terms, it's a dynamic code instrumentation toolkit. It lets you inject snippets of JavaScript or your own library into native apps on Windows, macOS, GNU/Linux, iOS, Android, and QNX. Frida also provides you with some simple tools built on top of the Frida API. These can be used as-is, tweaked to your needs, or serve as examples of how to use the API."



Types

Certificate pinning can be much harder to crack depending on how much the application cares:

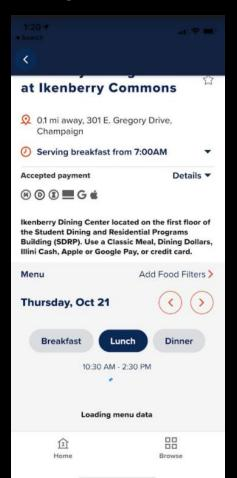
- Pinning in Java not that tricky, scripts exist that cover almost every case
 - https://codeshare.frida.re/@pcipolloni/universal-android-ssl-pinning-bypa ss-with-frida/
- Native Pinning if using a standard pinning method (e.g. libboring.so + libssl.so), articles will exist to assist
- Flutter/Dart Bypass Pinning tricky to setup

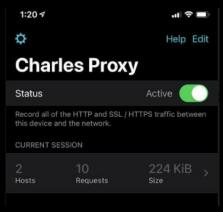
Super in-depth guide → https://httptoolkit.tech/blog/android-reverse-engineering/



Example: Unpinning the Dining Hall App

Step 1: Identify Pinning is in place





Step 2: Identify what language the application was made in

In my case, the libapp.so hints at this being a flutter app

Example: Unpinning the Dining Hall App

Step 3: Identify function to overwrite in Ghidra

research! https://id.horangi.com/blog/bypass-ssl-pinning-di-flutter-library/

```
Listing: libflutter.so
                                                                               Decompile: possible func - (libflutter.so)
                                                    XJU,XI9,[5D], #UXIU
                006c6b78 c0 03 5f d6
                                                                               void possible func(long param 1,undefined8 param 2,undefined *param 3)
                                    long lVar1;
                                    ********
                                                                                 int iVar2:
                                    undefined possible func()
                                                                                 undefined8 uVar3;
                    undefined
                                                                                 undefined uVar4;
                                      Stack[-0x10]:8 local 10
                    undefined8
                                                                                 long extraout x8;
                                      Stack[-0x20]:8 local 20
                    undefined8
                                                                                 long lVar5;
                    undefined8
                                      Stack[-0x30]:8 local 30
                                                                                 long extraout x9;
                                      Stack[-0x40]:8 local 40
                    undefined8
                                                                                 undefined4 uVar6;
                    undefined8
                                      Stack[-0x50]:8 local 50
                                                                                 long unaff x20:
                                                                                 undefined8 *unaff x21;
                    undefined4
                                      Stack[-0x88]:4 local 88
                                                                                 ulong uVar7;
                                       Stack[-0x100... local 100
                    undefined8
                                                                                 long lVar8:
                                      Stack[-0x118... local 118
                     undefined8
                                                                                 undefined auStack312 [32]:
                                    possible_func
                                                                                 long local 118:
                                                                                 long local_100;
                006c6b7c ff 03 05 d1
                                                   sp.sp.#0x140
                                                                                 int local 88:
                                                   x29,x30,[sp, #local
                006c6b80 fd 7b 0f a9
                                                                                 undefined auStack88 [8]:
                006c6b84 fa 67 10 a9
                                                   x26.x25,[sp. #local
                006c6b88 f8 5f 11 a9
                                                   x24,x23,[sp, #local
                                                                            23
                                                                                 *param 3 = 0x50:
                006c6b8c f6 57 12 a9
                                                   x22,x21,[sp, #local _
                                                                                 if ((*(long **)(param_1 + 0xa8) == (long *)0x0) || (**(long **)(param_1 + 0))
                                                   x20,x19,[sp, #local
                006c6b90 f4 4f 13 a9
                                                                                  uVar6 = 0:
                                                   w8.#0x50
                006c6b94 08 0a 80 52
                                        mov
                                                                           26
                                                                                   goto LAB 006c6cac:
                                                   w8, [x2]
                                                                           27
                006c6b9c 16 54 40 f9
                                                   x22, [x0, #0xa8]
                                                                           28
                                                                                 FUN_0084970c();
                                                   x22.LAB 006c6c8c
                                                                                 lVar8 = *(long *)(extraout_x9 + 0x68);
                                                   x8, [x22]
                                                                                 lVar5 = *(long *)(*(long *)(extraout_x8 + 0x20) + 0x58);
                                                   x8.LAB 006c6c8c
                                                                                 lVar1 = *(long *)(lVar8 + 0x60);
                                                   x9, x8, [x1]
                                                                                 if (lVar5 != 0) {
                                                   x19, x2
                                                                                   lVar1 = lVar5:
                                                   FUN 0084970c
```



Example: Frida Script

Step 4: Final script

A typical frida script will be able to overwrite function implementation

Can add custom logic and logging

Native library functions injection is not as powerful

 Can only overwrite input and output values

```
EXPLORER
                     ··· × Get Started
                                              JS hook.is
                                                               JS hook2.is X
ILLINOIS APP
                             JS hook2.js > ☆ setTimeout() callback > [∅] pattern
                                    setTimeout(function () {
> android-7.1.1
> Illinois 2.6.28 apkcombo.
                                       var pattern = "ff 03 05 d1 fd 7b 0f a9 fa 67 10 a9 f8 5f 11 a9 f6 57 12 a9 f4 4f 13 a9 08 0a 80 52 48 00 00 39
■ build-tools_r25.0.3-mac...

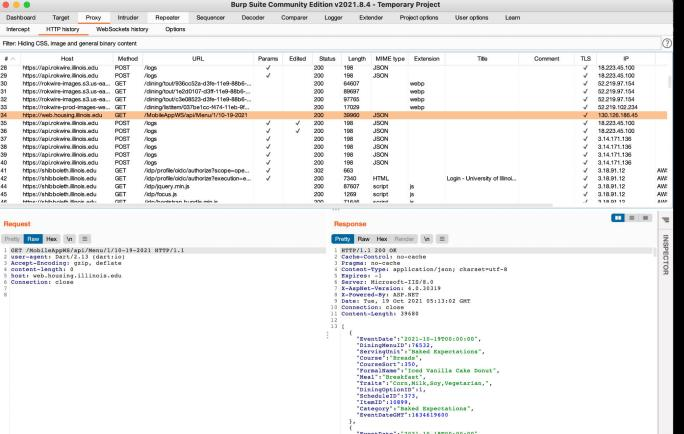
≡ edu.illinois.rokwire.apk

                                       var module = "libflutter.so"
JS hook.is
                                       // define your arm version
                                       var armversion = 8
JS hook2.js
icon.png
                                       var expectedReturnValue = true

    Illinois_2.6.28_apkcombo...

{} manifest.ison
                                       // random string, you may ignore this
                                       console.log("Horangi - Bypass Flutter SSL Pinning")
                                       Process.enumerateModules().forEach(v => {
                                           // if the module matches with our library
                                           if(v['name'] == module) {
                                               // debugging purposes
                                               console.log("Base: ", v['base'], "| Size: ", v['size'], "\n")
                                               // compare it based on base, size and pattern
                                               Memory.scanSync(v['base'], v['size'], pattern).forEach(mem => {
                                                   // assign address to variable offset
                                                   var offset = mem['address']
                                                   if(armversion === 7) {
                                                       // armv7 add 1
                                                   console.log("Address:",offset,"::", mem['size'])
                                                   // hook to the address
                                                   Interceptor.attach(offset, {
                                                       // when leaving the address,
                                                       onLeave: function(retval) {
                                                            // execute this debugging purpose (again)
                                                           console.log("ReturnValue",offset,"altered from", +retval,"to", +expectedReturnValue)
                                   }, 1000) // wait for 1 sec until the app load the library.
OUTLINE
```

Success!



```
(base) 🕯 ~/ctf/illinois_app/ frida -Uf edu.illinois.rokwire -l hook2.js --no-pause
             Frida 15.1.2 - A world-class dynamic instrumentation toolkit
    (_1
             Commands:
                 help
                           -> Displays the help system
                 object?
                           -> Display information about 'object'
                 exit/quit -> Exit
             More info at https://frida.re/docs/home/
Spawned `edu.illinois.rokwire`. Resuming main thread!
[Android Emulator 5554::edu.illinois.rokwire]-> Horangi - Bypass Flutter SSL Pinning
Base: 0x6d49d3d000 | Size: 9043968
Address: 0x6d4a303b7c :: 32
ReturnValue 0x6d4a303b7c altered from 0 to 1
```

Any questions?

